




# ELINE, MINIMALISM MEETS TECHNOLOGY

# e LINE





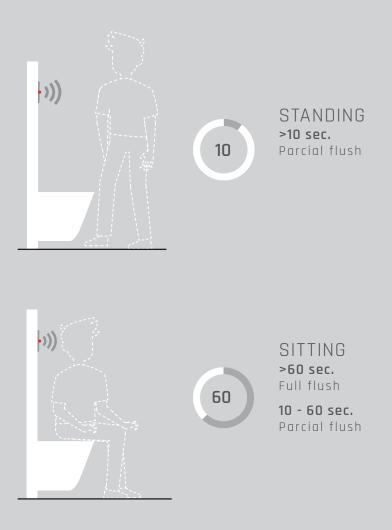


The eLINE flush plate for OLI flushing cisterns is activated by an intelligent infrared sensor that detects the person in the bathroom and adapts the type of water flush. Ideal for public spaces, it has a stainless steel panel that guarantees a unique design.



### Automatic flush

In intelligent detection mode, the system will automatically distinguish between the complete or partial flush according to the user's action, with no need to interact with the system.



#### OLI.IR app

As an option, the eLINE flush plate is prepared to be connected to the OLI.IR app available for android and IOS. Bluetooth receiver is required.

To learn more access through QR CODE:




Features:

- hygienic flush timming settings;
- flushes statistics history;
- · pre-flush settings;
- · detection distances settings.





## SAME DESIGN, TWO VERSIONS



#### Installation requirements

#### eLINE compatibility:

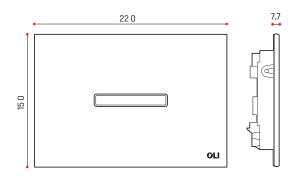


OLI74 PLUS AC
OLI74 PLUS Mech + AC KIT



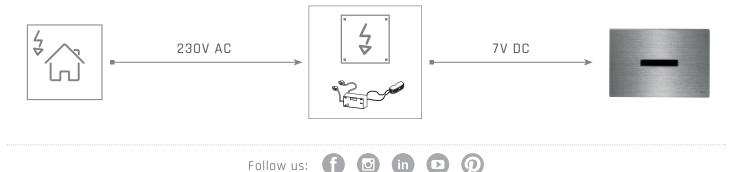
OLI120 PLUS AC
 OLI120 PLUS Mech + AC KIT

Dimensional information:



#### Electrical connection is required:

Detailed information available in User and Installation Manual.



OLI – Sistemas Sanitários, S.A. reserves the right to make changes to the products in this eBook without notice. Product images are for illustrative purposes only and may differ from the actual product. Adress: Travessa do Milão, Esgueira, 3800-314 Aveiro, Portugal I T (+351) 234 300 200 I www.oli-world.com I export@oli-world.com